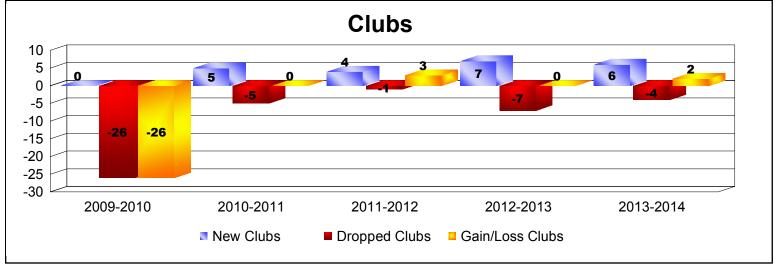
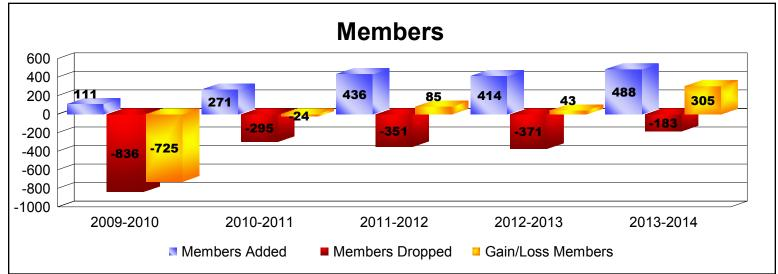
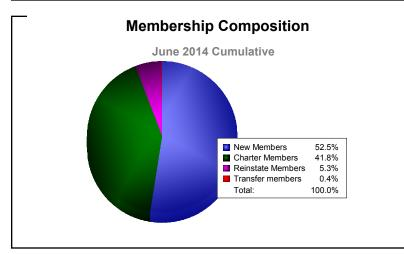
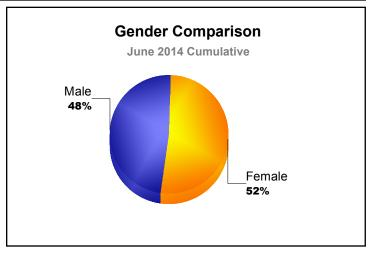
District 301D2 As of June 2014 Cumulative

Year	New Clubs	Dropped Clubs	Gain/ Loss Clubs	New Members	Charter Members	Reinstate Members	Transfer Members	Total Member Added	Total Members Dropped	Gain/ Loss Members
2009-2010	0	-26	-26	79	4	27	1	111	-836	-725
2010-2011	5	-5	0	118	103	48	2	271	-295	-24
2011-2012	4	-1	3	210	97	127	2	436	-351	85
2012-2013	7	-7	0	221	157	26	10	414	-371	43
2013-2014	6	-4	2	256	204	26	2	488	-183	305
Average	4	-9	-4	177	113	51	3	344	-407	-63









MBR0065 Page 1 of 1 9/2/2014 12:32:55PM